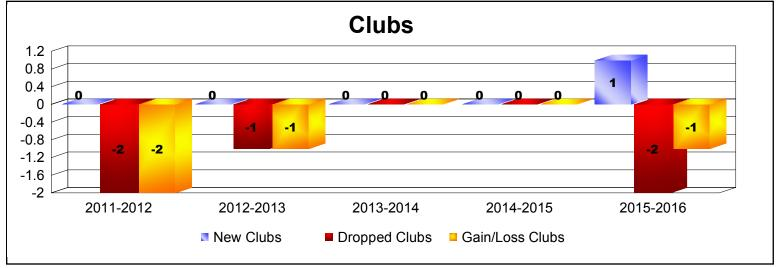
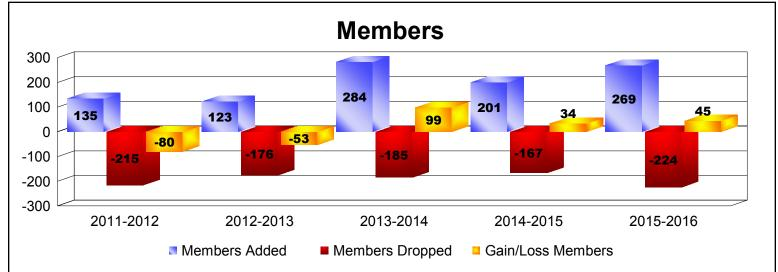
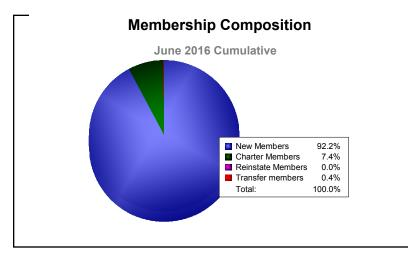
District 335 D

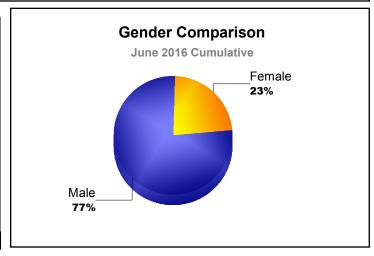
As of June 2016 Cumulative

Year	New Clubs	Dropped Clubs	Gain/ Loss Clubs	New Members	Charter Members	Reinstate Members	Transfer Members	Total Member Added	Total Members Dropped	Gain/ Loss Members
2011-2012	0	-2	-2	108	0	4	23	135	-215	-80
2012-2013	0	-1	-1	123	0	0	0	123	-176	-53
2013-2014	0	0	0	280	0	2	2	284	-185	99
2014-2015	0	0	0	199	0	2	0	201	-167	34
2015-2016	1	-2	-1	248	20	0	1	269	-224	45
Average	0	-1	-1	192	4	2	5	202	-193	9









MBR0065 Page 1 of 1 9/15/2016 10:43:52AM